


TER

ORIGINAL ARTICLE



Revista Portuguesa de

Cardiologia

Portuguese Journal of **Cardiology** www.revportcardiol.org



Luís Silva Miguel^{a,*}, Jorge Ferreira^b

^a Centro de Investigação Sobre Economia Portuguesa, Instituto Superior de Economia e Gestão, Universidade de Lisboa, Lisboa, Portugal

^b Serviço de Cardiologia, Hospital de Santa Cruz, Centro Hospitalar de Lisboa Ocidental, Lisboa, Portugal

Received 16 June 2015; accepted 13 September 2015 Available online 4 March 2016

KEYWORDS	Abstract
Dabigatran;	Introduction and Objectives: Atrial fibrillation is a supraventricular arrhythmia that increases
	clinical practice in Portugal the use of dabigatran is to be preferred to the use of rivaroxaban. © 2015 Sociedade Portuguesa de Cardiologia. Published by Elsevier España, S.L.U. All rights reserved.

^{*} Please cite this article as: Miguel LS, Ferreira J. Consequências clínicas e económicas da utilização de dabigatrano e de rivaroxabano em doentes com fibrilhação auricular não valvular. Rev Port Cardiol. 2016;35:141–148.

* Corresponding author.

E-mail address: luissm@cisep.iseg.ulisboa.pt (L. Silva Miguel).

^{2174-2049/© 2015} Sociedade Portuguesa de Cardiologia. Published by Elsevier España, S.L.U. All rights reserved.

PALAVRAS-CHAVE

Dabigatrano; Rivaroxabano; Fibrilhação auricular; Custo-efetividade; Portugal

Consequências clínicas e económicas da utilização de dabigatrano e de rivaroxabano em doentes com fibrilhação auricular não valvular

Resumo

Introdução e objetivos: A fibrilhação auricular é uma arritmia supraventricular que aumenta o risco de acidentes vasculares cerebrais isquémicos e de outros eventos tromboembólicos. Recentemente surgiram novas opções cuja custo-efetividade relativamente à terapêutica tradicional – varfarina – está bem demonstrada. Neste estudo comparam-se os benefícios clínicos e os custos económicos associados às duas novas opções mais utilizadas em Portugal: dabigatrano e rivaroxabano.

Métodos: Os resultados de uma comparação indireta dos ensaios RE-LY e ROCKET AF, que permitiu determinar diferenças de eficácia entre dabigatrano e rivaroxabano, foram utilizados num modelo de Markov que simula a evolução dos doentes prevendo a ocorrência de acidentes vasculares cerebrais isquémicos e hemorrágicos, de acidentes isquémicos transitórios, de embolias sistémicas, de enfartes agudos do miocárdio e de hemorragias intra e extracranianas.

Resultados: A utilização de dabigatrano está associada a melhores resultados clínicos. De facto, a diminuição de eventos reflete-se numa maior sobrevida (8,41 *versus* 8,26 anos) e em mais anos de vida ajustados pela qualidade (5,87 *versus* 5,74). Paralelamente, o menor custo diário de tratamento e a redução de custos com eventos conduzem a uma poupança de recursos valorizada em 367 \in por doente, na perspetiva da sociedade.

Conclusões: Os resultados mostram que o dabigatrano constitui uma alternativa dominante, ou seja, permite obter melhores resultados clínicos com menores custos. A análise de sensibilidade demonstra que os resultados são robustos, mesmo quando considerada a incerteza inerente a uma comparação indireta. Assim, é possível concluir que na prática clínica portuguesa a utilização de dabigatrano deve ser preferida à utilização de rivaroxabano.

© 2015 Sociedade Portuguesa de Cardiologia. Publicado por Elsevier España, S.L.U. Todos os direitos reservados.

List of abbreviations

AF CI HR ICH INR MI QALY RR	atrial fibrillation confidence interval hazard ratio intracranial hemorrhage international normalized ratio myocardial infarction quality-adjusted life years relative risk
	•
MI	myocardial infarction
QALY	quality-adjusted life years
RR	relative risk
SE	systemic embolism
TIA	transient ischemic attack
TTR	time in therapeutic range
VAT	value-added tax

Introduction

Atrial fibrillation (AF) is a supraventricular arrhythmia characterized by uncoordinated atrial activation with consequent deterioration of atrial mechanical function. Patients with AF are therefore at increased risk of thromboembolic events, particularly ischemic stroke. Furthermore, as well as a three- to four-fold increase in incidence, the effects of ischemic stroke resulting from AF tend to be especially severe, causing death or disability in 80% of cases and one-year mortality of around 50%.^{1,2} Prevention of such events is thus the main aim of oral anticoagulation in AF patients. However, it is essential to ensure that this therapy does not increase the incidence of intracranial hemorrhage (ICH), which in most cases is fatal.³

According to the FAMA study, the overall prevalence of AF in Portugal is 2.5% in those aged over 40, with a clear relationship with age: 0.2% in those aged 40–49, 1.0% in those aged 50–59, 1.6% in those aged 60–69, 6.6% in those aged 70–79 and 10.4% in those aged 80 or more.⁴ It can be assumed that this relationship means that an aging population will lead to an increase in overall prevalence. At the same time, according to the Euro Heart Survey,⁵ only 62% of individuals with AF are aware of the condition, possibly because it is frequently asymptomatic.

For nearly 50 years, the main preventive therapy available was oral anticoagulation in the form of vitamin K antagonists, of which warfarin is the most widely used. Studies show that oral anticoagulants reduce ischemic stroke risk by 64% compared to placebo and by 38% compared to aspirin.⁶ However, since warfarin's efficacy and safety depend on controlling the international normalized ratio (INR), which is affected by diet and drug interactions, a significant proportion of eligible patients (estimated at 62% in Portugal⁴) are not medicated with warfarin.

Dabigatran is a reversible direct thrombin inhibitor that has been approved for prevention of stroke and systemic embolism (SE) in AF patients indicated for oral

anticoagulation. In the RE-LY trial, in a direct comparison with warfarin in over 18000 patients, dabigatran significantly reduced stroke and SE at a dose of 150 mg twice daily, with relative risk (RR) of 0.66, 95% confidence interval (CI) 0.53-0.82 (p<0.001 for superiority). The 110 mg twice daily dose was not inferior to dose-adjusted warfarin in preventing stroke and SE, with reduced incidence of bleeding in both treatment arms.^{7,8} On the basis of these results, the European Medicines Agency recommended the use of 110 mg twice daily for those aged 80 or above, those at increased risk of bleeding, and those also taking verapamil, and 150 mg twice daily for the remainder.⁹ Re-analysis of the RE-LY results according to this age division showed that the RR of ischemic stroke with dabigatran is 0.77 for those aged under 80 and 0.82 for older patients, while RRs for SE were 0.66 and 0.51, respectively. It also demonstrated that dabigatran reduced ICH by more than 50% in all age-groups, with RRs of 0.48 for those aged under 80 and 0.29 for those aged over 80, while there was increased extracranial bleeding in the older age-group (RR 1.44). On the basis of these results the 2012 update of the European Society of Cardiology guidelines recommend dabigatran for AF patients at moderate to high risk of events.¹⁰

Rivaroxaban, a direct factor Xa inhibitor, is also approved for prevention of stroke and SE in AF patients indicated for oral anticoagulation. The ROCKET AF trial, with around 14000 patients, showed that 20 mg rivaroxaban is not inferior to warfarin in preventing stroke and SE (hazard ratio [HR] 0.88; 95% CI 0.75–1.03; p<0.001 for non-inferiority; p=0.12 for superiority) and reduced ICH (HR 0.67), but was associated with increased major bleeding (HR 1.04).¹¹

Previous studies have estimated the cost-effectiveness of dabigatran¹² and rivaroxaban¹³ compared to the alternatives available at the time (warfarin, aspirin and no treatment). However, it is important to compare the clinical benefits and economic costs associated with each drug in clinical practice in Portugal in a single study. This will assist health-care providers in their choice between the two new oral anticoagulants most used in Portugal.¹⁴

Direct comparison between the RE-LY and ROCKET AF trials is difficult, due to differences in study population, design, and primary analysis. ROCKET AF included patients at higher stroke risk as demonstrated by the mean $CHADS_2$ scores (2.1 in RE-LY vs. 3.5 in ROCKET AF). Furthermore, patients in the warfarin arm of RE-LY had a better time in therapeutic range (TTR) than in ROCKET AF (64.4% vs. 55.2%, respectively).

Methods

Model description

The Markov model used in this study simulates the occurrence of the most important clinical events in the context of AF: death, ischemic stroke, transient ischemic attack (TIA), SE, myocardial infarction (MI), ICH (including hemorrhagic stroke), extracranial bleeding, and minor bleeding. The model assumes that only one event can occur in any three-month cycle, with the exception of minor bleeding, which can occur in the same period as another event. Cerebrovascular events (ICH and ischemic stroke) are assumed to cause loss of independence (leading to partial or complete dependence). ICH is also assumed to result in permanent discontinuation of oral anticoagulation therapy, while treatment may be suspended temporarily due to extracranial bleeding or other reasons. In either case, treatment discontinuation is assumed to lead to preventive treatment with aspirin.

Since the model simulates the evolution of the cohort until death, it enables estimation of costs, life years and quality-adjusted life years (QALYs) associated with the alternatives being compared, dabigatran and rivaroxaban. It is thus possible to calculate the incremental cost per QALY and per life year gained.

The model (presented in Figure 1) was first developed by the University of British Columbia to compare dabigatran, warfarin, aspirin and no treatment. It was originally published for the Canadian context,¹⁵ and has been adapted for other countries, including the UK¹⁶ and Portugal.¹²

Clinical data

The clinical data used in this analysis are a combination of the results of the RE-LY and ROCKET AF trials, in which warfarin adjusted for a target international normalized ratio (INR) between 2.0 and 3.0 was compared with dabigatran (110 mg twice daily or 150 mg twice daily) and rivaroxaban (20 mg daily), respectively.

The existence of a common comparator in the two trials means that indirect methods can be used to compare the results of treatment with dabigatran and rivaroxaban.¹ When performing indirect comparisons, the results of the trials usually need to be adjusted in order to account for differences in the characteristics of the patient cohorts that could affect outcomes, particularly event rates. In the present case, it is also necessary to consider the success of keeping INR within the target therapeutic range, since this is essential for both the efficacy and safety of warfarin therapy.

An indirect comparison was accordingly performed¹⁹ in which the event rates reflect the characteristics of the ROCKET AF study population, who had higher thromboembolic risk than that of RE-LY as indicated by CHADS₂ scores.

With regard to INR control, the results in RE-LY were better, with a mean TTR of 64.4% compared to 55.2% in ROCKET AF. However, since demographic differences between the cohorts affected patients' ability to keep INR within the therapeutic range, the indirect comparison used a study by the US Food and Drug Administration which concluded that if the ROCKET AF study population had been similar to that of RE-LY, its mean TTR would have been 57.47%.²⁰

The conclusions of the indirect comparison are described in Table 1, which shows that, compared to dabigatran, rivaroxaban is associated with 40% higher risk for ischemic stroke, 166% higher risk for ICH, and 26% higher risk for

¹ Recognition of the value of indirect comparisons, together with the need to ensure good research practice, led to the establishment of the Task Force on Indirect Treatment Comparisons of the International Society for Pharmacoeconomics and Outcomes Research.^{17,18}

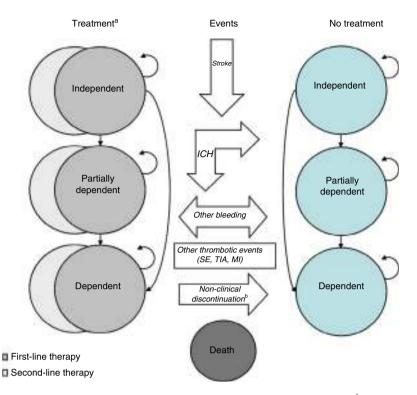


Figure 1 Markov model. ^a History of stroke is modeled but not represented in the figure; ^b discontinuation due to minor bleeding.

			Dabigatran	RR vs. dabigatran	
				Rivaroxaban	Aspirin
		2	0.59		2.13 ^a
Ischemic stroke	CHADS ₂ score	3	0.82	4 40	
		4/5	1.30	1.40	
		6	1.77		
SE			0.09	0.50	2.91
TIA			0.72	1.00	1.81
MI			1.38	0.65 ^a	1.12
ICH			0.17	2.66 ^a	0.97
Extracranial bleeding			2.19	1.26 ^a	1.06
Minor bleeding			10.37	1.00	0.69

Table 1 Event rates per 100 person-years for those taking dabigatran and relative risks compared to rivaroxaban and aspirin.

^a Relative risks statistically significant at 95% confidence level.

ICH: intracranial bleeding; MI: myocardial infarction; RR: relative risk; SE: systemic embolism; TIA: transient ischemic attack.

extracranial bleeding. However, risk for MI and SE is 35% and 50% lower, respectively. $^{\rm 2}$

Quality-of-life weights

The reduction in event rates resulting from the treatments under analysis not only increases patients' survival, but also improves quality of life. Stroke, for example, affects both the individual's prognosis and their immediate quality of life. It is therefore important to include quality-of-life weights in an economic evaluation in order to calculate QALYs. In the present study, we used the results of a meta-analysis²¹ of 20 studies measuring quality of life following stroke, on the basis of which quality-of-life weights were established for each level of dependence, and of another study that assessed the impact of other events.²² The weights used are presented in Table 2.

² The available date on TIA and minor bleeding do not allow differences between dabigatran and rivaroxaban to be established.

Table 2 Quality-of-life weights.

Quality-of-life weight by level of dependence	
Independent, no history of stroke	0.81
Independent	0.65
Dependent	0.46
Totally dependent	0.30
Reduction of quality of life associated with each	event
Stroke	0.139
SE	0.120
TIA	0.103
ICH	0.181
Extracranial bleeding	0.181
Minor bleeding	0.004
MI	0.125

ICH: intracranial bleeding; MI: myocardial infarction; SE: systemic embolism; TIA: transient ischemic attack.

Economic data

The economic data used are those presented in a previous cost-effectiveness evaluation comparing dabigatran with warfarin, aspirin and no treatment.¹² In that study, the resources consumed for treatment and follow-up of events were estimated on the basis of information provided by a panel of experts composed of six specialists with proven clinical experience in following such patients.

The costs of following patients and treating acute events were calculated as the combination of the resources identified by the expert panel and the respective unit costs, excluding value added tax (VAT)³ (Table 3). The daily costs of the treatments being compared (also excluding VAT) are currently 2.36 euros for dabigatran 110 mg twice daily, 2.46 euros for dabigatran 150 mg twice daily, and 2.47 euros for rivaroxaban 20 mg daily.

The resources consumed were calculated from a societal perspective, considering overall costs, whether paid by the State or by patients.

Results

Base scenario

The most important finding is the demonstration that for the prevention of thromboembolic events in AF patients, dabigatran gives better clinical results than rivaroxaban. The model predicts that patients taking dabigatran will suffer less ischemic stroke (0.27 vs. 0.31), ICH (0.03 vs. 0.06), and extracranial bleeding (0.24 vs. 0.28), but more MI (0.17 vs. 0.13) and SE (0.024 vs. 0.021).

As stated above, the occurrence of events affects both prognosis and quality of life, and the reduction in events with dabigatran means patients have longer survival (8.41 vs. 8.26 years) and more QALYs (5.87 vs. 5.74).

Dabigatran is also superior in economic terms, since the lower event rates result in reduced consumption of

Economic	data	(in	euros)

Table 3Economic data (in euros).	
Daily cost of treatment	
Dabigatran 150 mg twice daily	2.46
Dabigatran 110 mg twice daily	2.36
Rivaroxaban 20 mg daily	2.47
Aspirin 150 mg once daily	0.09
Cost per event (acute phase)	
Ischemic or hemorrhagic stroke	4094.47
SE	1522.15
ΤΙΑ	3183.60
ICH	5158.85
Fatal extracranial bleeding	1764.71
Extracranial bleeding	1445.40
Fatal MI	3153.49
мі	3077.06
Three-monthly cost of follow-up	
No event	96.93
Independent	121.48
Partially dependent	152.02
Completely dependent	2879.99
Three-monthly cost of rehabilitation	n following ischemic
or hemorrhagic stroke or ICH	
Independent	
First year	82.50
Partially dependent	
First three months	2515.06
Remainder of first year	1333.00
Following years	283.50
Dependent	0007.0/
First three months	2337.94
Remainder of first year	1155.88

ICH: intracranial bleeding; MI: myocardial infarction; SE: systemic embolism; TIA: transient ischemic attack.

resources in follow-up and treatment of acute episodes (Table 4). However, despite its lower daily treatment cost, the longer survival with dabigatran means that the total treatment cost is higher. Over a lifetime, preventive therapy with dabigatran saves 367 euros per patient, calculated as an increased treatment cost of 150 euros and a reduction of 518 euros in the cost of treatment of events and follow-up. Dabigatran is thus the dominant option, being both more effective and less costly. Detailed results are presented in Table 4.

Sensitivity analysis

As in all economic evaluations, the results presented in the base scenario are affected by underlying assumptions. It is thus essential to perform a sensitivity analysis to assess to what extent the results depend on these assumptions.

For some parameters, such as the likelihood of events occurring, for which the uncertainty can be characterized by a statistical distribution, a probabilistic sensitivity analysis can simultaneously assess the impact of different occurrence rates of each parameter. As well as enabling simultaneous analysis of uncertainties, this method can also

³ VAT is not included since it is merely a transfer between the payer and the State, and is thus not really a health cost.

	Dabigatran	Rivaroxaban	Difference	
Life years	8.41	8.26	0.14	
QALYs	5.87	5.74	0.13	
Total costs (euros)	11 856	12 223	-367	
Comparators (euros)	5292	5142	150	
Events (euros)	2037	2285	-249	
Follow-up (euros)	4527	4796	-269	

Table 4 Results of the base scenario

QALYs: guality-adjusted life years.

Table 5 Univariate sensitivity analysis.

	Base scenario	Discount rate		Time horizon		Costs	
		3%	7%	10 years	15 years	+20%	-20%
Incremental life years	0.14	0.18	0.12	0.07	0.11	0.14	0.14
Incremental QALYs	0.13	0.16	0.11	0.07	0.11	0.13	0.13
Incremental costs (in euros)	-367	-411	-330	-310	-372	-471	-264

calculate the proportion of simulations in which the costeffectiveness ratio is less than the established willingness to pay threshold.

However, for other parameters such as discount rate and time horizon, a univariate sensitivity analysis is usually performed to assess the impact of assuming alternative values, since the uncertainty of such parameters cannot be associated with a statistical distribution. The discount rate (5%) and the time horizon (lifetime) used in the base scenario are those stipulated in the methodological guidelines in force in Portugal.²³

Although the uncertainty regarding costs could theoretically be characterized by a statistical distribution, the fact that they were obtained from an expert panel decreases the robustness of this procedure. It was therefore decided to carry out a univariate sensitivity analysis, the results of which are described in Table 5, showing that dabigatran is dominant in all scenarios. The probabilistic sensitivity analysis (Figure 2) confirms this, with 99.8% of the 1000 simulations revealing dabigatran as dominant.

Discussion

Since there have been no trials directly comparing dabigatran and rivaroxaban for patients with non-valvular AF, the only way to compare them is indirectly, simulating the clinical effects of the two drugs in equivalent situations.

This type of analysis is naturally subject to greater uncertainty, which is reflected in the number of relative risk values presented in Table 1 that do not reach statistical significance. However, indirect comparisons are essential if health care providers are to make informed and evidencebased choices between alternatives. Merely comparing the relative risks reported in the RE-LY and ROCKET AF trials would disregard not only the baseline difference between the study cohorts but also, more importantly, the fact that the mean TTR of patients taking warfarin in the two trials was substantially different, which reduces the efficacy and safety of warfarin in ROCKET AF and leads to the relative risks of rivaroxaban therapy being better than they would have been if the TTR in that trial had been greater.

Furthermore, several health authorities have incorporated the results of the economic evaluation model used in their reimbursement decisions, which supports the model's robustness. The results are also consistent with those obtained in an independent evaluation performed under the aegis of the Canadian Agency for Drugs and Technologies in Health.²⁴

The results of the present study appear to contradict those in economic evaluations in which dabigatran¹² and rivaroxaban¹³ were compared with a combined comparator of warfarin, aspirin and no treatment. The cost per QALY obtained with rivaroxaban (6697 euros) was lower than that

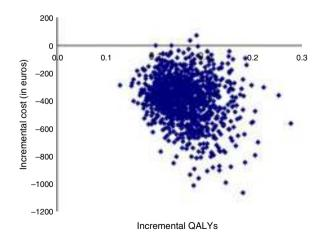


Figure 2 Probabilistic sensitivity analysis. QALYs: quality-adjusted life years.

reported for dabigatran (8409 euros). However, this is due to considerable differences in the costs of monitoring INR; if the same monitoring costs (those for rivaroxaban) are used in both studies, the cost per QALY for dabigatran is 5108 euros compared with the combined comparator, making dabigatran dominant, just as when the comparison is with warfarin only. Finally, the fact that costs arising from stroke are lower in Portugal than in other countries for which similar economic evaluations have been published,^{15,16} as well as in most of those included in the statistics published by the European Heath Network,²⁵ reduces the advantage of dabigatran, since one of the main benefits of the drug is in reducing the incidence of stroke, which is the event with the greatest clinical and economic impact.

Conclusions

The results of this economic evaluation show that dabigatran is better than rivaroxaban for preventing thromboembolic events in patients with non-valvular AF. This is due to the lower incidence of ischemic stroke and ICH and their longterm consequences.

Overall, the clinical gains are longer survival (0.14 years) and more QALYs (0.13). In economic terms, the results show that dabigatran also leads to savings, making it a dominant alternative, being both more effective and less costly. In addition, the univariate sensitivity analysis demonstrates the robustness of the results, with dabigatran dominant in all scenarios. Even in the probabilistic sensitivity analysis (which incorporates the uncertainty associated with estimation of relative risks) dabigatran was dominant in almost all simulations.

It can thus be concluded that in clinical practice in Portugal, dabigatran is a better option than rivaroxaban for prevention of thromboembolic events in patients with nonvalvular AF.

Ethical disclosures

Protection of human and animal subjects. The authors declare that no experiments were performed on humans or animals for this study.

Confidentiality of data. The authors declare that no patient data appear in this article.

Right to privacy and informed consent. The authors declare that no patient data appear in this article.

Funding

Funding for this study was provided by Boehringer Ingelheim, Lda., and was not dependent on obtaining any specific results.

Conflicts of interest

The authors have no conflicts of interest to declare.

References

- 1. Marini C, De Santis F, Sacco S, et al. Contribution of atrial fibrillation to incidence and outcome of ischemic stroke: results from a population-based study. Stroke. 2005;36:1115–9.
- 2. Gladstone DJ, Bui E, Fang J, et al. Potentially preventable strokes in high-risk patients with atrial fibrillation who are not adequately anticoagulated. Stroke. 2009;40:235-40.
- 3. Flaherty ML, Tao H, Haverbusch M, et al. Warfarin use leads to larger intracerebral hematomas. Neurology. 2008;71: 1084-9.
- Bonhorst D, Mendes M, Adragão P, et al. Prevalência de fibrilhação auricular na população portuguesa com 40 ou mais anos – Estudo FAMA. Rev Port Cardiol. 2010;29:331–50.
- Nieuwlaat R, Capucci A, Camm AJ, et al. Atrial fibrillation management: a prospective survey in ESC member countries – the Euro Heart Survey on Atrial Fibrillation. Eur Heart J. 2005;26:2422–34.
- Hart RG, Pearce LA, Aguilar MI. Meta-analysis: antithrombotic therapy to prevent stroke in patients who have nonvalvular atrial fibrillation. Ann Intern Med. 2007;146:857–67.
- Connoly SJ, Ezekowitz MD, Yusuf S, et al. Dabigatran versus warfarin in patients with atrial fibrillation. N Engl J Med. 2009;361:1139–51.
- Connoly SJ, Ezekowitz MD, Yusuf S, et al. Newly identified events in the RE-LY trial. N Engl J Med. 2010;363:1875–85.
- 9. EMA. EPAR summary for the public; 2011. Available at: http:// www.ema.europa.eu/docs/en_GB/document_library/EPAR_-_ Summary_for_the_public/human/000829/WC500041060.pdf
- Camm AJ, Lip GYH, Caterina RD, et al. 2012 focused update of the ESC guidelines for the management of atrial fibrillation. Eur Heart J. 2012;33:2719–47.
- Patel MR, Mahaffey KW, Garg J, et al. Rivaroxaban versus warfarin in nonvalvular atrial fibrillation. N Engl J Med. 2011;365:883-91.
- Miguel LS, Rocha R, Ferreira J. Avaliação económica do dabigatrano na prevenção de acidentes vasculares cerebrais isquémicos em doentes com fibrilhação auricular não valvular. Rev Port Cardiol. 2013;32:557–65.
- Morais J, Aguiar C, McLeod E, et al. Estudo de custoefectividade de rivaroxabano para prevenção de acidente vascular cerebral em doentes com fibrilhação auricular em Portugal. Rev Port Cardiol. 2014;33:535-44.
- 14. IMS Health. IMS MIDAS; 2014.
- Sorensen SV, Kansal AR, Connolly S, et al. Cost-effectiveness of dabigatran etexilate for the prevention of stroke and systemic embolism in atrial fibrillation: a Canadian payer perspective. Thromb Haemost. 2011;105:908–19.
- Kansal AR, Sorensen SV, Gani R, et al. Cost-effectiveness of dabigatran etexilate for the prevention of stroke and systemic embolism in UK patients with atrial fibrillation. Heart. 2012;98:573–8.
- Hoaglin DC, Hawkins N, Jansen JP, et al. Conducting indirecttreatment-comparison and network-meta-analysis studies: report of the ISPOR Task Force on Indirect Treatment Comparisons Good Research Practice – Part 2. Value Health. 2011;14:429–37.
- Jansen JP, Fleurence R, Devine B, et al. Interpreting indirect treatment comparisons and network meta-analysis for healthcare decision making: report of the ISPOR Task Force on Indirect Treatment Comparisons Good Research Practices: Part 1. Value Health. 2011;14:417–28.
- Kansal AR, Sharma M, Bradley-Kennedy C, et al. Dabigatran versus rivaroxaban for the prevention of stroke and systemic embolism in atrial fibrillation in Canada. Comparative efficacy and cost-effectiveness. Thromb Haemost. 2012;108: 672–82.

- FDA. FDA draft briefing document for the Cardiovascular and Renal Drugs Advisory Committee (CRDAC); 2011. Available at: http://www.fda.gov/downloads/AdvisoryCommittees/ CommitteesMeetingMaterials/drugs/CardiovascularandRenal DrugsAdvisoryCommittee/ucm270796.pdf
- 21. Tengs TO, Lin TH. A meta-analysis of quality-of-life estimates for stroke. Pharmacoeconomics. 2003;21:191–200.
- 22. Sullivan PW, Arant TW, Ellis SL, et al. The cost effectiveness of anticoagulation management services for patients with atrial fibrillation and at high risk of stroke in the US. Pharmacoeconomics. 2006;24:1021–33.
- Silva EA, Pinto CG, Sampaio C, et al. Orientações metodológicas para estudos de avaliação económica de medicamentos. Lisboa: INFARMED; 1998.
- 24. CADTH. Safety, effectiveness, and cost-effectiveness of new oral anticoagulants compared with warfarin in preventing stroke and other cardiovascular events in patients with atrial fibrillation. Ottawa: CADTH; 2012.
- 25. Nichols M, Townsend N, Luengo-Fernandez R, et al. European Cardiovascular Disease Statistics. Brussels: European Heart Network; 2012.